Zipper-Wall Arch

Delivery specifications

PDF format

- Do not place any cutting lines or frames around the printable image.
- Convert all fonts into letter outlines.
- Remove all invisible layers from the layout.

Use of colour

- Use CMYK colours. No LAB colours.
- For the deepest black, use the following colour codes: CMYK 86/85/79/100 or RGB 0/0/0. When files with both vectors and photos (bitmaps) are used, also use these colour codes in the photos. Otherwise colour differences may arise within the images
 Note: colours can deviate slightly when printed on fabric. A test print is available on special request.

Resolution

• We advise a resolution of 70 to 120 dpi (End format).

(For example: for photos (bitmaps) on a large format canvas for outdoor use, an end resolution of 30 dpi is sufficient. If the image in the file has 10% of the size of the end format, the image in the file must have a resolution of 300 dpi)

Dimensioning

- We always communicate in the sequence width first, then height (w x h).
- Files delivered in the correct ratio (w x h) will automatically be scaled to the requested format.
- Deviations in the ratio (w x h) up to 1.5% are automatically adjusted to the ordered size. If the deviation exceeds 1.5%, we will contact you.
- Image dimensions can deviate slightly due to stretch, shrinkage or the elastic properties of the material.

Graphical specifications

File set-up




The **blue line** is the outline of the document size.



Confection is done on the **orange line**. This is the final net size.



Important text and images should be placed within the **green line** because of the confection. The green and blue line are **7 cm** apart.



File supply

- 1: Please remove all sizes and lines (orange, green and blue).
- 2: The standard backside of the print is white (unprinted).

 If you desire the backside printed, please provide the design on the second page of the file.
- 3: Supply on real size in PDF via E-mail / YouSendit / WeTransfer.









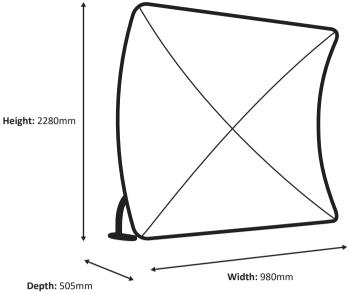




Zipper-Wall Arch 100 x 230cm Graphic (ZWA100-230G)

Specifications






Graphic

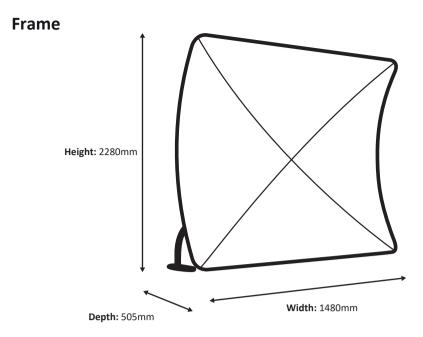
Actual size of graphic:

980 * 2400 mm (W/H)




Zipper-Wall Arch 150 x 230cm Graphic (ZWA100-230G)

Specifications



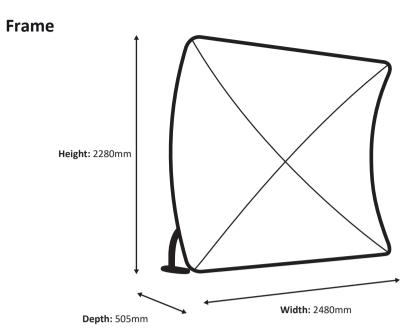
Graphic

Actual size of graphic: 1480 * 2400 mm (W/H)



Zipper-Wall Arch 250 x 230cm Graphic (ZWA250-230G)

Specifications



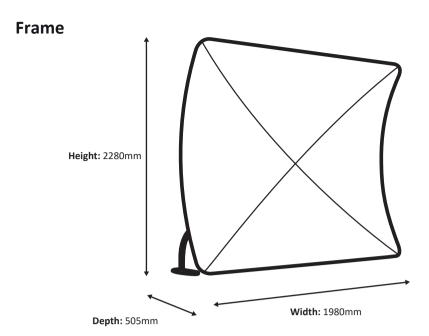
Graphic

Actual size of graphic: 2480 * 2400 mm (W/H)

2480 mm

Zipper-Wall Arch 200 x 230cm Graphic (ZWA200-230G)

Specifications



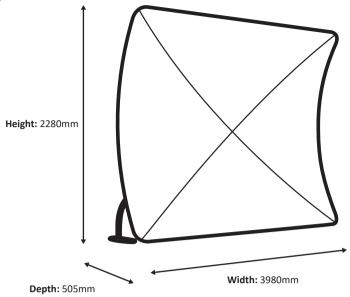
Graphic

Actual size of graphic: 1980 * 2400 mm (W/H)

1980 mm

Specifications





Graphic

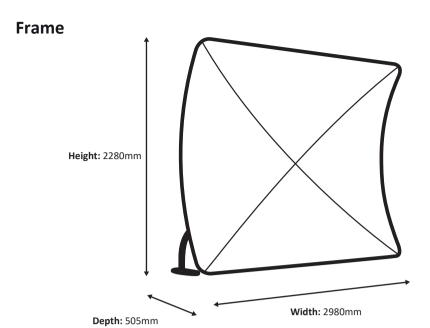
Actual size of graphic:

3980 * 2400 mm (W/H)

3980 mm

.00 mm

Specifications

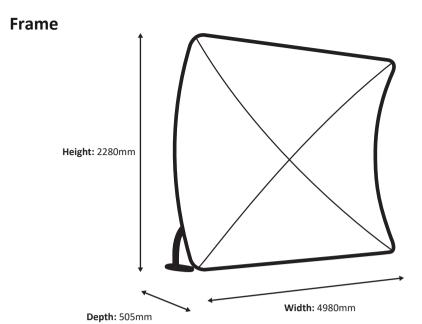


Graphic

Actual size of graphic: 2980 * 2400 mm (W/H)



Specifications



Graphic

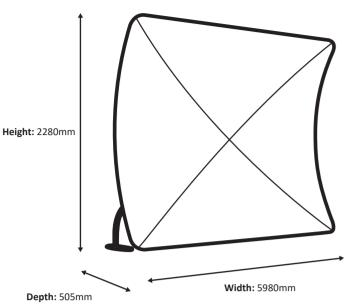
Actual size of graphic: 4980 * 2400 mm (W/H)

4980 mm

Zipper-Wall Arch 600 x 230cm Graphic (ZWA600-230G)

Specifications

Frame



Graphic

Actual size of graphic: 5980 * 2400 mm (W/H)

5980 mm